Region 14 and Region 15 Education Service Center 2016-2017

Head Start/Early Head Start Annual Report to the Public





~ Giving Children a Head Start on Life ~

Introduction

This report has been prepared in order to comply with the Head Start Reauthorization Act of 2007. The Act states that:

"Each Head Start agency shall make available to the public a report published at least once in each fiscal year that discloses the following information from the recently concluded fiscal year, except that reporting such information shall not reveal personally identifiable information about an individual child or parent:

| (A) The total amount of public and private funds received and the amount from each source | 4-6 |
|---|-------|
| (B) An explanation of budgetary expenditures and proposed budget for the fiscal year | 4-6 |
| (C) The total number of children and families served, the average monthly enrollment (as a percentage funded enrollment), and the percentage of eligible children served. | _ |
| (D) The results of the most recent review by the Secretary and the financial audit | 13 |
| (E) The percentage of enrolled children that received medical and dental exams | 14 |
| (F) Information about parent involvement activities | 15 |
| (G) The agency's efforts to prepare children for kindergarten | 17-25 |
| H) Any other information required by the Secretary | 26 |



Region 14 Education Service Center (ESC) – Grantee &

Region 15 Education Service Center (ESC) – Delegate

Region 14 ESC manages three (3) grants: Head Start WEST; Head Start EAST including Region 15 ESC as a Delegate; and Early Head Start Expansion

| WEST - 276 HS 48 EHS | EAST / ESC 15 -384 HS 40 EHS | EHS EXPANSION- 72 |
|--|--|----------------------|
| Albany | Cisco | Colorado City x 2 |
| Anson | Clyde | Comanche x 4 |
| Breckenridge | Comanche | Sweetwater x 3 |
| Colorado | De Leon | |
| Hamlin | Eastland | |
| Haskell | Ranger | |
| Merkel | Ballinger | |
| Rotan | Brady | |
| Stamford | Brownwood: Head Start & Early Head Start | |
| Sweetwater: Head Start & Early Head Start | Coleman Winters | |

(A) The total amount of public and private funds received and the amount from each source.

(B) An explanation of budgetary expenditures and proposed budget for the fiscal year.

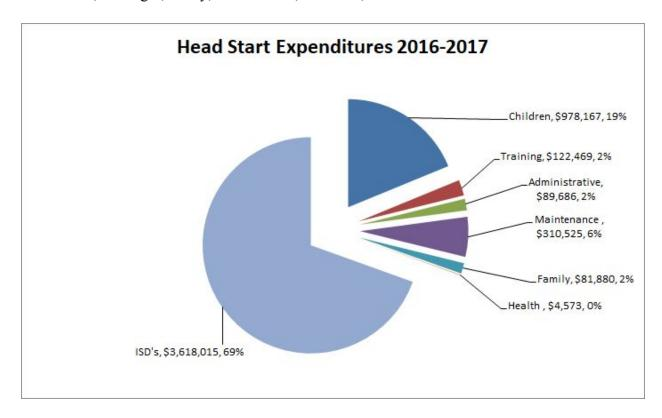
Region 14 Education Service Center Head Start does not possess tax levying or bonding authority and relies on federal grant funding.

The required annual financial audit was performed and completed by Davis Kinard & Co, PC.

Head Start

\$5,205,315 was received for the 2016-2017 Head Start Program. The following diagram represents how the dollars were spent.

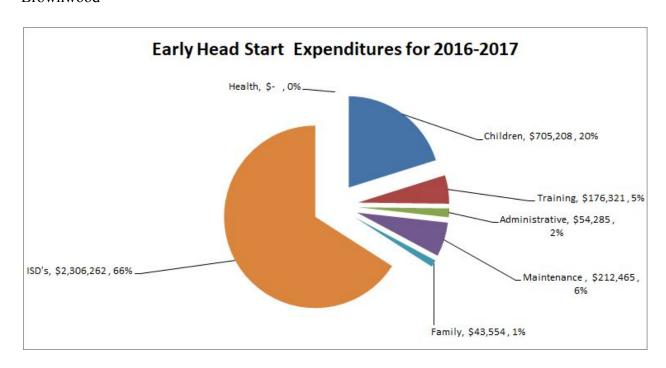
Schools that receive Head Start Funds: Albany, Anson, Breckenridge, Cisco, Clyde, Colorado City, Comanche, De Leon, Eastland, Hamlin, Haskell, Merkel, Ranger, Rotan, Stamford, Sweetwater, Ballinger, Brady, Brownwood, Coleman, Winters



Early Head Start Expansion Grant

\$3,498,095 was received for the 2016-2017 Early Head Start Program. The following diagram represents how those dollars were spent.

Schools that receive Early Head Start Funds: Colorado City, Comanche, Sweetwater, Brownwood



Non-Federal Share ~ Head Start/Early Head Start In-Kind

For every 80 cents of Head Start/Early Head Start funds received 20 cents must be matched. The federal government also limits administrative cost to be no more than 15% of the total funds received. For 2016-2017, \$2,175,853 was required for matching with a maximum of \$1,631,889 allowable administrative costs. The school districts reported more matching than was required and administrative costs of 8.57%. The following chart demonstrates the amount of matching and administrative costs reported.

2016-2017 IN-KIND/ADMINISTRATIVE COST REPORT

TOTAL EHS/HS FUNDING \$ 8,703,410.00 IN-KIND REQUIRED \$ 2,175,853.00

ADMINISTRATIVE COST ALLOWED \$ 1,631,889

| Categories | | Total In-Kind | Total Administrative Cost | |
|--|----|---------------|---------------------------|---------|
| ISD Salaries | \$ | 1,326,037 | \$ | 305,637 |
| Contracted Services | \$ | 159,858 | \$ | 139,099 |
| Utilities | \$ | 218,771 | \$ | 10,293 |
| Supplies | \$ | 188,352 | \$ | 93,502 |
| Rental of Classroom Space | \$ | 462,675 | \$ | 11,673 |
| TOTAL PROVIDED BY PARTICIPATING ISD'S | s | 2,355,693 | s | 560,205 |
| ESC PORTION | | | | |
| Indirect Cost | | | \$ | 131,748 |
| Administrative Costs | | | \$ | 54,285 |
| TOTALS | \$ | 2,355,693 | \$ | 746,238 |



Child Demographics



(C) The total number of children and families served, the average monthly enrollment (as a percentage of funded enrollment), and the percentage of eligible children served.

Enrollment

Region 14 ESC Head Start/Early Head Start is funded to serve 276 Head Start children and 48 Early Head Start children.

Region 14 ESC Head Start-East is funded to serve 136 Head Start children.

Region 14 ESC Early Head Start Expansion is funded to serve 72 children.

Region 14 ESC Head Start Delegate Region 15 ESC is funded to serve 248 Head Start children and 40 Early Head Start children.

Head Start partners with the Independent School Districts – any additional children are funded through the school district.

| Site | 2016-2017 Funded Enrollment | 2016-2017 Total Served | 2016-2017 # of Classes | 2016-2017 Avg. Monthly Enrollment |
|--------------|-----------------------------------|---------------------------|---------------------------|---|
| West | | | | |
| Albany | 17 | 19 | 1 | 100% |
| Anson | 17 | 18 | 1 | 100% |
| Breckenridge | 32 | 46 | 2 | 100% |

| | 1 | | | |
|----------------|------------|--------------|--------------|--------------|
| Colorado City | 32 | 41 | 2 | 100% |
| Hamlin | 17 | 23 | 1 | 100% |
| Haskell | 17 | 19 | 1 | 100% |
| Merkel | 17 | 21 | 1 | 100% |
| Rotan | 17 | 18 | 1 | 100% |
| | | | | |
| Site | 2016-2017 | 2016-2017 | 2016-2017 | 2016-2017 |
| | Funded | Total Served | # of Classes | Avg. Monthly |
| | Enrollment | | | Enrollment |
| Stamford | 17 | 19 | 1 | 100% |
| Sweetwater HS | 93 | 116 | 5 | 100% |
| Sweetwater EHS | 48 | 79 | 6 | 100% |
| Total | 324 | 416 | 22 | 100% |
| | | | | |
| East | | | | |
| Cisco | 17 | 22 | 1 | 100% |
| Clyde | 17 | 22 | 1 | 100% |
| Comanche | 51 | 51 | 3 | 95% |
| DeLeon | 17 | 19 | 1 | 100% |
| Eastland | 17 | 27 | 1 | 100% |
| Ranger | 17 | 19 | 1 | 100% |
| Total | 136 | 160 | 8 | 99% |
| | | | | |
| Region 15 East | | | | |
| Delegate | | | | |
| Ballinger | 17 | 23 | 1 | 100% |
| Brady | 40 | 51 | 2 | 100% |
| Brownwood HS | 134 | 165 | 5 | 100% |
| Brownwood EHS | 40 | 50 | 5 | 100% |
| Coleman | 40 | 47 | 2 | 100% |
| Winters | 17 | 20 | 1 | 100% |
| Total | 248 | 356 | 16 | 100% |
| | | | | |
| EHS Expansion | | | | |
| Colorado City | 32 | 28 | 2 | 100% |
| Comanche | 64 | 56 | 4 | 100% |
| Sweetwater | 24 | 27 | 3 | 100% |
| Total | 72 | 83 | 9 | 100% |
| | | | | |
| | | | | |
| | 1 | | | |

^{*}Average Monthly Enrollment – not listed as this was the first year for these classes/PIR Report

| | Total Number by Ethnicity | Hispanic or Latino Origin | Non-Hispanic/ Non-Latino |
|-----------------------|---------------------------|------------------------------|--------------------------|
| Early Head Start | 79 | 49 | 30 |
| Head Start | 337 | 189 | 148 |
| Head Start-East | 158 | 53 | 105 |
| Early Head Start-East | 50 | 19 | 31 |
| (Delegate) | | | |
| Head Start-East | 303 | 128 | 175 |
| (Delegate) | | | |
| Early Head | 107 | 70 | 37 |
| Start-Expansion | | | |

Source: PROMIS/PIR

| | Black | White | Native | Pacific | Asian | Biracial/ | Other |
|-----------------------|-------|-------|----------|----------|-------|--------------|-------|
| | | | American | Islander | | Multi-racial | |
| Early Head Start | 15 | 62 | 1 | 0 | 0 | 1 | 0 |
| Head Start | 45 | 270 | 3 | 0 | 1 | 16 | 2 |
| Head Start-East | 5 | 145 | 1 | 0 | 0 | 6 | 1 |
| Early Head Start-East | 7 | 43 | 0 | 0 | 0 | 0 | 0 |
| (Delegate) | | | | | | | |
| Head Start-East | 21 | 275 | 0 | 0 | 1 | 6 | 0 |
| (Delegate) | | | | | | | |
| Early Head | 14 | 85 | 1 | 1 | 0 | 2 | 4 |
| Start-Expansion | | | | | | | |

Source: PROMIS/PIR

Languages Spoken by Children

| | Total | English | Spanish | Asian | Other |
|----------------------------------|-------|---------|---------|-------|-------|
| Early Head Start | 79 | 77 | 2 | 0 | 0 |
| Head Start | 337 | 311 | 26 | 0 | 0 |
| Head Start-East | 158 | 146 | 12 | 0 | 0 |
| Early Head Start-East (Delegate) | 50 | 49 | 1 | 0 | 0 |
| Head Start-East (Delegate) | 303 | 299 | 4 | 0 | 0 |
| Early Head Start-Expansion | 107 | 98 | 9 | 0 | 0 |

Gender of Students

| | <u>Male</u> | <u>Female</u> |
|----------------------------------|-------------|---------------|
| Early Head Start | 50 | 45 |
| Head Start | 169 | 180 |
| Head Start-East | 77 | 86 |
| Early Head Start-East (Delegate) | 20 | 30 |
| Head Start-East (Delegate) | 152 | 151 |
| Early Head Start-Expansion | 65 | 44 |

Source: PROMIS

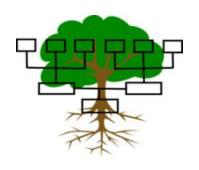
Head Start Disabilities

| | Total Enrolled | Total with Disabilities | Percentage Served with Disabilities | Cerebral Palsy | NCEC | Autism | Orthopedic Impairment | Speech Language | Visual/ Blindness | Other Health Impaired |
|----------------------------------|-------------------|----------------------------|---|-------------------|------|--------|--------------------------|--------------------|----------------------|-----------------------------|
| Head Start | 337 | 52 | 15% | 0 | 4 | 1 | 0 | 41 | 1 | 0 |
| Head Start-East | 158 | 20 | 13% | 0 | 2 | 0 | 1 | 15 | 0 | 1 |
| Head Start-East (Delegate) | 303 | 34 | 11% | 0 | 4 | 0 | 0 | 30 | 0 | 0 |

Source: PROMIS/PIR

Early Head Start Disabilities

| | Total Enrolled | Total with Disabilities | Percentage Served with Disabilities | Developmental Delay | Atypical Development |
|--|-------------------|----------------------------|---|------------------------|-------------------------|
| Early Head Start | 48 | 16 | 33% | 16 | 0 |
| Early Head Start-East (Delegate) | 50 | 9 | 18% | 9 | 0 |
| Early Head Start-Expansion | 107 | 16 | 15% | 16 | |





Family Structure

Parental Status

| | Number of Families | One Parent | Two Parents |
|----------------------------------|--------------------|------------|-------------|
| Early Head Start | 73 | 56 | 17 |
| Head Start | 300 | 201 | 99 |
| Head Start-East | 143 | 77 | 66 |
| Early Head Start-East (Delegate) | 47 | 35 | 12 |
| Head Start-East (Delegate) | 288 | 179 | 109 |
| Early Head Start-Expansion | 97 | 64 | 33 |

Source: PROMIS/PIR

Employment

| | Two Parent Households Both Parents Employed | Two Parent Households One Parent Employed | Two Parent Households Both Parents Unemployed | One Parent Household One Parent Employed | One Parent Household Parent Unemployed |
|--|---|--|--|---|---|
| Early Head Start | 6 | 11 | 0 | 41 | 15 |
| Head Start | 37 | 52 | 14 | 149 | 65 |
| Head Start-East | 20 | 41 | 5 | 49 | 28 |
| Early Head Start-East (Delegate) | 6 | 5 | 1 | 30 | 5 |
| Head Start-East (Delegate) | 37 | 61 | 11 | 130 | 49 |
| Early Head Start-Expansion | 13 | 15 | 5 | 54 | 10 |



Education Level of Parents

| | <hs Graduate</hs | HS Graduate/ GED | Some College/ Associates | Bachelors | Number in Job Training or School |
|------------------|-------------------------|---------------------|-----------------------------|------------------|-------------------------------------|
| | | | | Degree or Higher | |
| Early Head Start | 12 | 39 | 19 | 3 | 15 |
| Head Start | 56 | 148 | 97 | 16 | 37 |
| Head Start-East | 24 | 68 | 44 | 7 | 17 |
| Early Head | 3 | 22 | 19 | 3 | 1 |
| Start-East | | | | | |
| (Delegate) | | | | | |
| Head Start-East | 30 | 162 | 88 | 8 | 10 |
| (Delegate) | | | | | |
| Early Head | 17 | 44 | 31 | 5 | 16 |
| Start-Expansion | | | | | |

Source: PROMIS/PIR

Public Assistance

| | TANF/ | SSI | WIC |
|----------------------------------|-------------|-----|-----|
| | Former TANF | | |
| Early Head Start | 1 | 2 | 44 |
| Head Start | 8 | 16 | 141 |
| Head Start-East | 3 | 6 | 49 |
| Early Head Start-East (Delegate) | 0 | 1 | 23 |
| Head Start-East (Delegate) | 6 | 11 | 88 |
| Early Head Start-Expansion | 2 | 3 | 54 |

Family Services during 2016-2017

| Services | Early Head Start West | Head Start West | Head Start-East | Early Head Start-East (Delegate) | Head Start-East (Delegate) | Early Head Start- Expansio n |
|--|--------------------------------|-----------------------|--------------------|---|----------------------------------|--|
| Emergency/Crisis Intervention | 3 | 36 | 17 | 3 | 25 | 1 |
| Housing Assistance (subsidies, utilities, repairs) | 3 | 24 | 27 | 14 | 25 | 6 |
| Transportation Assistance | N/A | N/A | N/A | N/A | N/A | N/A |
| Mental Health Services | 3 | 43 | 11 | 4 | 11 | 37 |
| English as a Second Language Training | 0 | 5 | 1 | 0 | 7 | 1 |
| Adult Education (GED, college selection) | 17 | 55 | 24 | 8 | 32 | 10 |
| Job Training | 5 | 18 | 16 | 11 | 26 | 3 |
| Substance Abuse Prevention/Treatment | 0 | 0 | 0 | 0 | 0 | 0 |
| Child Abuse/Neglect Services | 0 | 0 | 1 | 1 | 39 | 0 |
| Domestic Violence Services | 0 | 0 | 0 | 0 | 0 | 0 |
| Child Support Assistance | 0 | 5 | 1 | 0 | 6 | 1 |
| Health Education (including prenatal) | 2 | 4 | 5 | 8 | 135 | 0 |
| Assistance to Families of Incarcerated Individuals | 1 | 0 | 1 | 4 | 1 | 0 |
| Parenting Education | 60 | 264 | 126 | 4 | 135 | 83 |
| Marriage Education Services | 0 | 0 | 1 | 1 | 4 | 0 |
| Fatherhood | 62 | 193 | 49 | 10 | 96 | 45 |
| Number of Parent Meetings at HS Sites | 9 | 9 | 9 | 9 | 9 | 9 |
| Total Number of Families Receiving Services | 53 | 293 | 133 | 38 | 284 | 93 |
| Number of Homeless Families Served | 5 | 8 | 9 | 1 | 19 | 9 |
| Percentage of Families that we provided services for | 100% | 100% | 100% | 100% | 100% | 100% |

Source: PROMIS/PIR

(D) The results of the most recent review by the Secretary and the financial audit.

All Head Start programs undergo an on-site reviews every to see how well the program is complying with the Federal Head Start Performance Standards and other regulations. Region 14 Education Service Center Head Start/Early Head Start's last on-site review was February 3-8, 2016; conducted by the Administration for Children and Families.

Based on the information gathered on the onsite review and desk top review, it was established that the Head Start and Early Head Start Programs were in compliance.

(E) The percentage of enrolled children that received medical and dental exams.

Student Receiving Medical & Dental Services

| | Medical | Percentage | Dental | Percentage |
|------------------|---------|------------|--------|------------|
| | | | | |
| Early Head Start | 67 | 85% | 56 | 71% |
| Head Start-West | 307 | 90% | 293 | 94% |
| Head Start-East | 153 | 97% | 143 | 91% |
| Early Head | 50 | 100% | 48 | 96% |
| Start-East | | | | |
| (Delegate) | | | | |
| Head Start-East | 284 | 94% | 272 | 90% |
| (Delegate) | | | | |
| Early Head | 96 | 90% | 81 | 76% |
| Start-Expansion | | | | |

Source: PROMIS/PIR

| | Children havii | ng Primary Health (| Coverage | |
|--|----------------------|---------------------|----------|------|
| | CHIP and/or Medicaid | Private | Other | None |
| Early Head Start | 73 | 2 | 0 | 4 |
| Head Start-West | 300 | 27 | 1 | 9 |
| Head Start-East | 145 | 6 | 1 | 6 |
| Early Head Start-East (Delegate) | 44 | 5 | 0 | 1 |
| Head Start-East (Delegate) | 275 | 24 | 1 | 3 |
| Early Head Start-Expansion | 98 | 5 | 0 | 4 |

(F) Information about parent involvement activities.



Volunteer Activities: In the Classroom, Mealtime, Field Trips, Enrollment & Recruiting, Socials & Outings, Start a Parent Exercise or Walk Club

Volunteer Information

| | Total Number of Volunteers | Volunteers who are Former/ |
|----------------------------|----------------------------|----------------------------|
| | | Current Parents |
| Early Head Start | 45 | 35 |
| Head Start | 278 | 216 |
| Head Start-East | 74 | 49 |
| Early Head Start-East | 43 | 22 |
| (Delegate) | | |
| Head Start-East (Delegate) | 213 | 172 |
| Early Head Start-Expansion | 55 | 37 |

Parent Engagement Opportunities

| Activity | Details |
|--|---|
| Opportunity to develop partnership agreement and family goals | Offered to all enrolled families |
| Health Advisory Committee | Parent representatives attend meetings twice a year that include community agencies |
| Policy Council Meetings | Parent representatives from each site attend monthly Policy Council meetings |
| Self-Assessment | Parents participate in program Self-Assessment activities, including completing site health and safety checklist and parent satisfaction survey |
| Volunteer Opportunities | Parents are invited and trained to be volunteers in the program service areas |
| Male Involvement | Fatherhood – Sites offer male involvement activities |
| Socializations for Early Head Start Home Base Program (Playgroup Activities) | Each month parents have an opportunity to participate in socialization activities |
| Language Facilitator | Language Facilitator positions are available to parents, giving them an opportunity to work in the classroom up to 16 hours per month. These parents will be trained by ESC Head Start Staff |
| Monthly Parent Meetings/Parent Trainings | Parents are offered training opportunities based on parent request and federal performance standards topics, such as: Pedestrian Safety Emergency Preparedness/Fire Safety Nutrition – food prep, meal planning Mental Health: child and family Parenting Skills Child Development Child Abuse/Neglect Behavior Management Financial Literacy Parent Building Blocks Ready Rosie |
| Home Visit/Conferences | Staff conducts two educational home visits and two parent/teacher conferences each program year to discuss child's developmental progress and set new learning goals. |
| Seasonal/Yearly Activities | *Fall Festivals *F.A.M.I.L.Y. Day (Families Achieving Milestones In Learning Years) *Summer Festivals: Peach and Melon Festival *Parent University |

(G) The agency's efforts to prepare children for kindergarten.

Head Start Assessment Tool and Curriculum

Head Start School Readiness Plan for Student Success

Region 14 Head Start (HS) and Early Head Start (EHS) implemented a high quality, developmentally appropriate, comprehensive program designed to help children achieve early learning and development outcomes to promote their school readiness. The curriculum used in



EHS was Frog Street Curriculum for Infants and Frog Street Curriculum for Toddlers with Creative Curriculum[®] for Infants, Toddlers and Twos as an additional resource. In HS, each school district partner chose the state approved curriculum it desired with most using the Frog Street Pre-K (FSPK) curriculum. All ages utilized Conscious Discipline[®] strategies to support social and emotional intelligence and, in turn, cognitive performance.


The EHS curriculum helped teachers be intentional about experiences offered while having the flexibility to respond to the changing interests and abilities of the children. This curriculum was implemented because it supports instruction that is designed for infants and toddlers, meets individual needs and is culturally and socially appropriate. Teachers are using the curriculum with fidelity. The Frog Street Curriculum provided a smooth transition to HS where most programs use FSPK making the curriculum continuous for children ages birth to 5. Curriculum for infants and toddlers is essentially about building responsive relationships, and the EHS curriculum provides a concrete framework to accomplish this. It equipped the teacher with information about child development in order to guide planning and individualizing to help each child succeed. It offered teachers a broad range of caring and teaching strategies making learning meaningful and engaging for each child. Texas Early Learning Guidelines have been aligned with Texas Pre-K Guidelines for seamless support of student progress as they transition to Head Start. 72 more children were served in EHS to provide an even larger impact on the school readiness of children in three communities. EHS children also received services during the summer through the home visiting program. This ensured that parents received support and children continued to progress during the summer months when regression often happens.

Frog Street Pre-K (FSPK) is a high quality, research-based curriculum organized into ten skill domains that support integration of curriculum which builds connections between and among all disciplines. FSPK features distinct home/school/community connections linked to thematic units and the scope and sequence. Family Connections resources include newsletters, extension activities for the home, parent participation ideas and more.

Teaching Strategies GOLD TM: Objectives for Development & Learning: Birth Through Kindergarten is the child assessment system used by Region 14 ESC Head Start and Early Head Start. The system is organized into 10 areas of development and learning with 38 objectives.

Parent insights from home visits/conferences, teacher observation notes, teacher checklists and child work samples are reviewed and applied to checkpoints on the GOLDTM online system that assesses HS students three times per school year and EHS 4 times per year. Reports were generated on program progress, class progress, and individual child progress measuring skills that support School Readiness Goals. Parents were provided with Teaching Strategies GOLD Family Conference forms which facilitated explanations of progress and promoted parental input for modified instruction for their child. Teachers used the assessment outcomes to individualize instruction for all students, as well as groups of students including English language learners and children with disabilities. The program used the assessment results and analyses of patterns of progress to plan trainings and technical assistance for teaching staff and parents. In addition, results were used in monitoring lesson plans, providing individualized coaching for teachers and in purchasing resources needed for instruction and learning.

Teachers were monitored regularly by ESC 14 education and disability coordinators. In EHS, coordinators used the Infant/Toddler Environment Rating Scale (ITERS) which uses a broad definition of environment including organization of space, interaction, activities, schedule and provisions for parents and staff. Monitoring included file reviews, classroom observations, and training resources with feedback consisting of goal setting to improve teacher-child interactions. HS classrooms were evaluated by education coordinators using a program designed environmental checklist to monitor the environment for developmentally appropriate practice. The checklist contains early childhood best practice elements, Conscious Discipline resources, health and safety practices and teacher child interactions. CLASS® reliable coordinators used the Classroom Assessment Scoring System (CLASS)® to assess teacher-child interactions, to provide teacher feedback for growth and improvement. A contracted CLASS® certified consultant conducted observations to provide data for program improvement. Teachers received written reports with ideas for strengthening Emotional Support, Classroom Organization and Instructional Support to improve quality teaching for child growth. Monitoring results were used to plan, track and support professional growth.



Region 14 Education Service Center: Head Start/Early Head Start

Region 14 ESC Early Head Start and Head Start

School Readiness Goals

Approaches to Learning:

Children will express themselves creatively through arts, music, dance, and movement.

Children will demonstrate positive approaches to learning through persistence, problem solving, and curiosity.



Social and Emotional Development:

Children will learn to regulate their own emotions and behavior.

Children will learn how to establish relationships, participate cooperatively and constructively in group situations.

Language and Literacy:

Children will demonstrate phonological awareness, knowledge of the alphabet, knowledge of print and its uses, and demonstrate emergent writing skills.

Children will respond to books and other texts.

Children will listen to and understand increasingly complex language, use language to express thoughts and needs in order to communicate and converse.

Second language learners will demonstrate progress in listening to, understanding and speaking English.

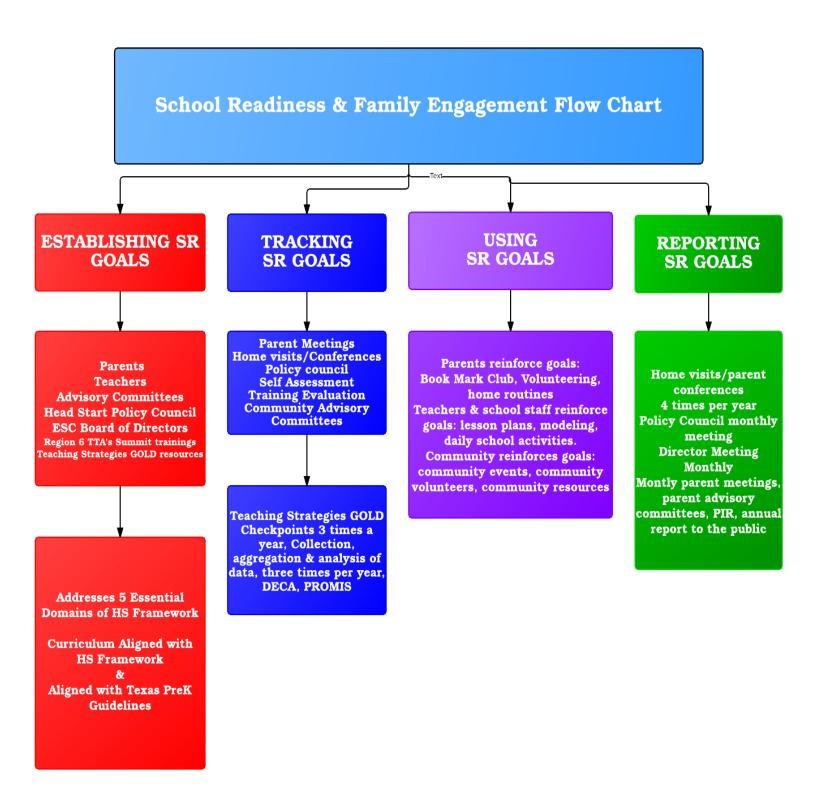
Cognition:

Children will develop mathematical knowledge using number concepts and operations, will explore spatial relationships and shapes, and will compare and measure.

Perceptual, Motor, and Physical Development:

Children will demonstrate increasing gross motor control.

Children will demonstrate healthy habits.



STEPS for Children Transitioning from Head Start to Kindergarten

For children transitioning to Kindergarten, Get Ready for Kindergarten Activity Calendars will be shared in September. Encourage parents to participate in all school activities such as carnivals and PTA to establish a habit of attendance at parent conferences and meetings.

Teach school routines and expectations throughout the year.

Final Parent/Teacher Conference

- 1. Look at the *Parent Transition Interview* form and consider what steps you will need to do for each child and what information to share.
- 2. Schedule the final parent/teacher conference.
- 3. Items needed at the final parent teacher conference:
 - ✓ The Second Required Parent/Teacher at School Conference form
 - ✓ **Parent Transition Interview** form
 - ✓ From GOLD, the Development and Learning Report
 - ✓ The What About Kindergarten flyer
- 4. At the conference: Complete the forms and discuss the **Development and Learning Report** and the **What About Kindergarten** flyer. Using the flyer as a starting point, let the family know about specific items that are expected by the school and teachers for Kindergarten. Give the flyer to the parent.
- 5. <u>Following the conference:</u> Make 1 copy of the completed Second Required Parent/Teacher at School Conference form; I copy of the completed Parent Transition Interview, and 2 copies of the *Development and Learning Report*. Place the signed originals in the child's file.
- 6. Put a copy of the *Parent Transition Interview* and *the Development and Learning Report* in the <u>transition envelope</u> that will be provided by Region 14. Give the envelope to the parent with instructions to hand it to the Kindergarten teacher.
- 7. Give a copy of the **Second Required Parent/Teacher at School Conference** form and the **Development and Learning Report** to the parent for their information.
- 8. <u>OPTIONAL</u>: Your school may want you to make another copy of the **Development** and **Learning Report** to place in the child's school permanent folder. Some may encourage visiting kindergarten classes as well.

What about Kindergarten (flyer provided to parents)

As the first day of Kindergarten approaches, you will want to do extra things to make the school seem a friendlier place for both you and your child. You will want to learn:

- The principal's name;
- The kindergarten teacher's name;
- ❖ When to register for kindergarten and what forms need to be filled out;
- ❖ What immunizations are required before the first day of school;
- ❖ A description of the kindergarten program;
- The kindergarten yearly calendar and daily schedule;
- Transportation procedures;
- Food service arrangements;
- How you can become involved in your child's education and in the school.

Visit the school with your child so your child can become familiar with it, and it won't seem scary. Walk up and down the hallways to learn where things are.

Talk with your child about school. During your visit, make positive comments about the school--your attitude will rub off! Tell the child about what they do when classes begin. Talk about the teachers, and how they will help your child learn new things. Encourage your child to look at the teacher as a wise friend toward whom children should be courteous. Take your child by the classroom to visit the teacher. You can do this during the preparation days right before school begins. Explain to your child how important it is to go to school every day.

If possible, **consider volunteering to help out in the school**. The staff will appreciate having an extra adult to help do everything from passing out paper and pencils in the classroom to supervising on the playground or in the lunchroom. Volunteering is a good way to learn more about the school and to meet its staff and other parents.

When the **first day of kindergarten arrives**, go to school with your child (but don't stay long). And, be patient. Many young children are overwhelmed at first, because they are facing a new situation. They may not immediately like school. Your child may cry or cling to you when you say goodbye each morning, but with support from you and the teacher, this can rapidly change.

As your child proceeds through school, you will need to continue your encouragement and involvement. (Remember to always discuss concerns you have about what is going on at school with the teacher.) Let your children know how proud you are of them. Let them know you believe that they will succeed. Always be enthusiastic and ask them to share what happened at school each day.

Good Health and Physical Well-Being

My child:

- Eats a balanced diet
- * Receives regular medical and dental care and has had all the necessary immunizations.
- Gets plenty of rest
- Runs, jumps, plays outdoors, and does other activities that help develop large muscles and provide exercise.
- Works puzzles, scribbles, colors, paints, and does other activities that help develop small muscles.

Social and Emotional Preparation

My child:

- Is learning to be confident enough to explore and try new things
- ❖ Is learning to work well alone and to do many tasks for himself
- * Has opportunities to be with other children and is learning to cooperate with them.
- ❖ Is curious and motivated to learn
- Is learning to finish tasks
- Is learning to use self-control
- Can follow simple instructions
- Helps with family chores

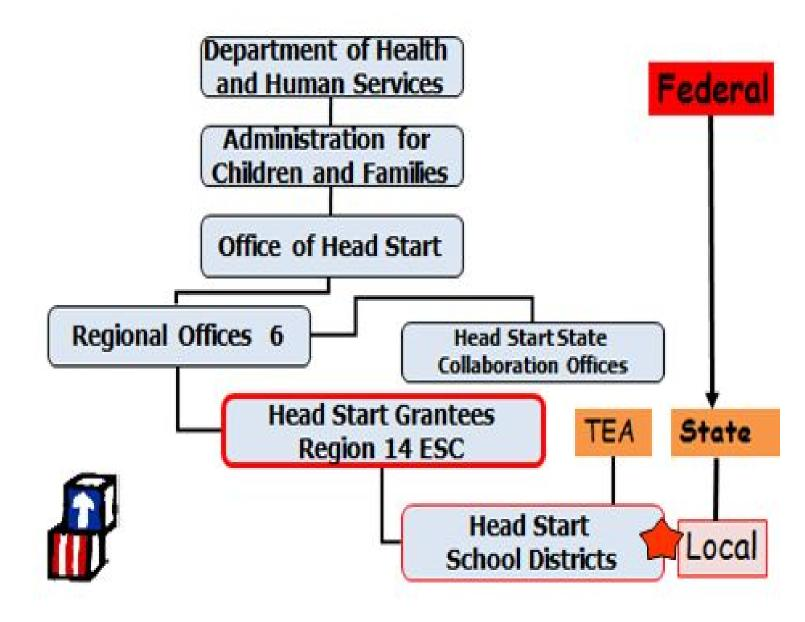
Language and General Knowledge

My child:

- Has many opportunities to play as well as get firsthand experiences--using the 5 senses.
- Is read to every day and has access to books.
- Is learning to write his/her name, to count, and to recognize some colors, shapes, number and letters.
- Has his/her television viewing monitored by an adult
- Encouraged to ask questions and to solve problems, to sort and classify things and to notice similarities and differences (for example looking for all the red cars as you are driving



Head Start Organization Chart



Region 14 Education Service Center

Head Start & Early Head Start Proudly

"Giving Children a Head Start on Life"

